

# **Special Police Fund**





# **Special Police Funding**

	2016		2017		2018		2019	
Special Police Fund	Budget		Proposed		Projected		Projected	
Total Revenue	\$	9,638,170	\$	9,643,940	\$	9,930,460	\$	10,194,770
Total Expenditure	\$	9,638,170	\$	9,643,940	\$	9,930,460	\$	10,194,770
To / (From) Fund Balance	\$	-	\$	-	\$	-	\$	-
Police Millage I		1.2073		1.1954		1.1954		1.1954
Police Millage II		1.6036		1.5633		1.5981		1.6309
Total Police Millage		2.8109		2.7587		2.7935		2.8263
Beginning Fund Balance	\$	1,866,815	\$	1,866,815	\$	1,866,815	\$	1,866,815
Ending Fund Balance	\$	1,866,815	\$	1,866,815	\$	1,866,815	\$	1,866,815



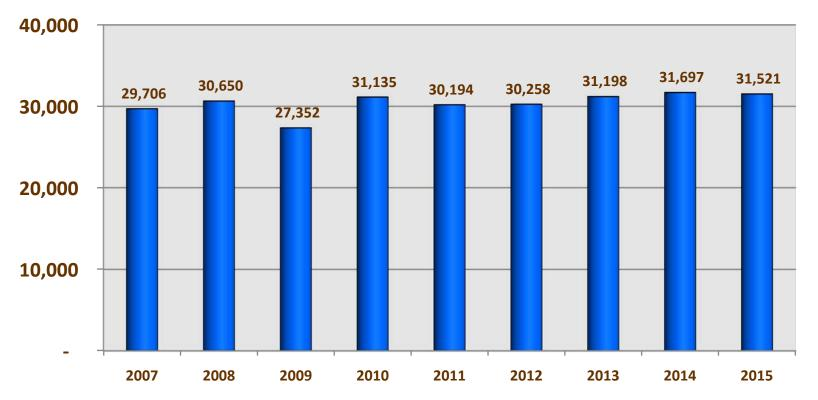
# **Special Police Services**

#### **OCSO Contract Agreement:**

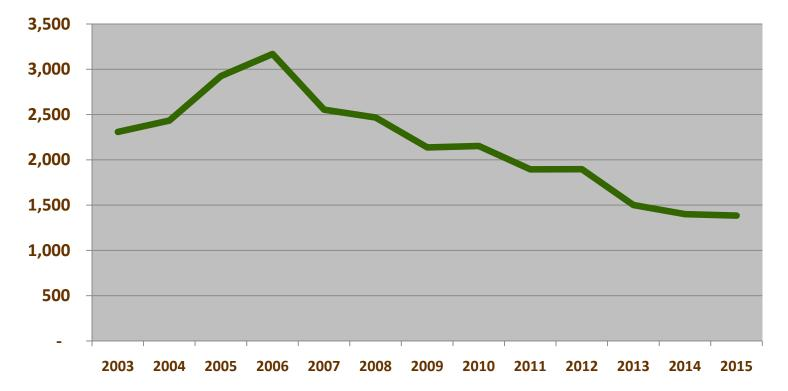
- Existing contract = FY 2016
  - FY 2016 = 0.00% increase
- Upcoming contract = FY 2017-2018
  - FY 2017-19 = 3.00% increase (Budgeted)
  - Oakland County currently in contract negotiations



#### **OCSO Total Calls for Service**

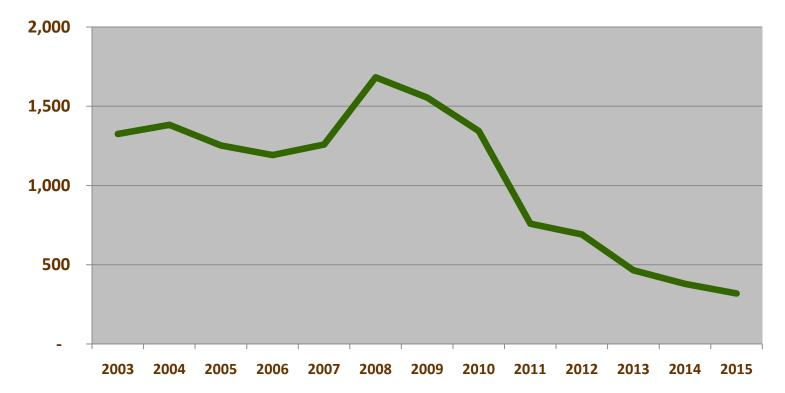


## **Public Safety / Part A Crimes**



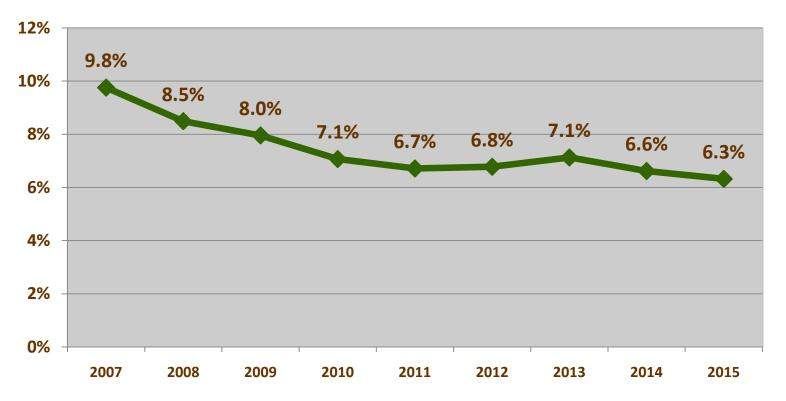
Part A Crimes are typically classified as more serious crimes against persons.

### **Public Safety / Part B Crimes**

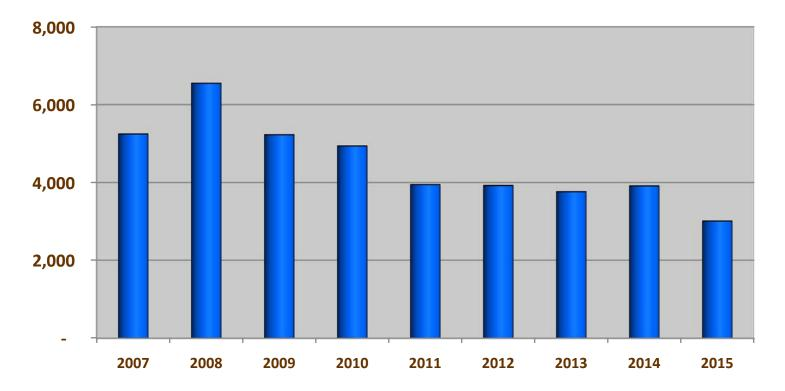


Part B Crimes are typically classified as crimes against property and less serious crimes against persons.

#### **OCSO False Alarms as a % of Total Calls**

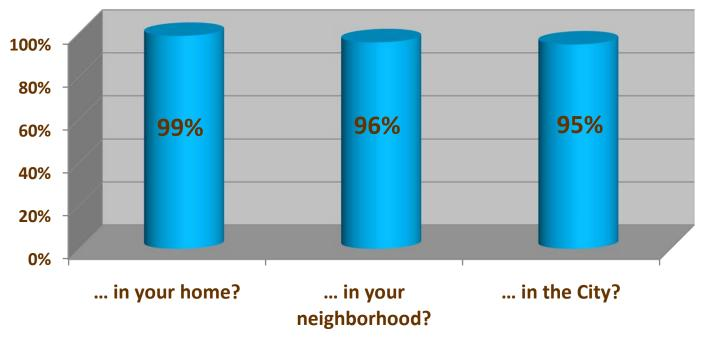


#### **OCSO Overtime Hours Trend**



#### **Resident Safety – Public Opinion Survey**

How safe do you feel ...





#### **Rochester Hills = Safest City In State of Michigan**





# **Thank You for Your Continued Support**



