



SYMBOL	MANUFACTURER/MODEL	<u>QTY</u>
\$ \$ \$ \$ \$	Hunter PROS-04 10` radius	3
	Hunter PROS-04 12` radius	14
	Hunter PROS-04 15` radius	19
SYMBOL	MANUFACTURER/MODEL	QTY
	Rain Bird XCZ-100-PRF 1"	1
P	Flush Valve	1
@	Drip Air Relief Valve	1
	Area to Receive Dripline Netafim TLDL-06-12 (12)	624.9 l.f.
	Netafim TLDL-06-12	12.7 l.f.
SYMBOL	MANUFACTURER/MODEL	<u>QTY</u>
lacktriangle	Hunter PGV-101G 1"	4
	Hunter HQ-5RC 1"	1
BF	Febco 765 1"	1
С	Hunter PC-400 with (01) PCM-300	1
RS	Hunter WR-CLIK	1
POC T	POC 1"	1
	Irrigation Lateral Line: Polyethylene Pipe 100 PSI 1"	965.4 l.f.
	Irrigation Mainline: PVC Class 200 SDR 21 1"	290.4 l.f.
	Pipe Sleeve: PVC Class 160 SDR 26 2"	47.1 l.f.
	Pipe Sleeve: PVC Class 160 SDR 26 4" Valve Callout	43.6 l.f.
# •	Valve Number	
#" #●	Valve Flow	
	Valve Size	

IRRIGATION SPECIFICATIONS

- 1. IRRIGATION SYSTEM DESIGN BASED ON 12 GPM AT 50 PSI.
- 2. IRRIGATION DESIGN IS FROM THE POINT OF CONNECTION(POC)ONLY. THE DESIGN IS BASED ON GALLONS PER MINUTE(GPM)AND POUNDS PER SQUARE INCH(PSI)FURNISHED BY OTHERS.
- 3. IRRIGATION CONTRACTOR IS TO VERIFY POINT OF CONNECTION IN THE FIELD. INSTALLER IS TO CONFIRM THE MINIMUM DISCHARGE REQUIREMENTS OF THE POINT OF CONNECTION AS INDICATED ON THE LEGEND PRIOR TO INSTALLATION.
- 4. THE PRESSURE REQUIREMENT AT THE POINT OF CONNECTION IS BASED ON NO MORE THAN 5 FEET OF ELEVATION CHANGE IN THE
- AREAS OF IRRIGATION.

 5. ALL PRODUCTS SHALL BE INSTALLED IN ACCORDANCE WITH THE MANUFACTURER'S RECOMMENDATIONS AND ACCORDING TO LOCAL
- BUILDING, ELECTRICAL, AND PLUMBING CODES.
 6. IRRIGATION CONTRACTOR WILL ARRANGE INSPECTIONS REQUIRED BY LOCAL AGENCIES AND ORDINANCES DURING THE COURSE OF CONSTRUCTION AS REQUIRED. ALL WIRING TO BE PER LOCAL CODE. BACKFLOW PREVENTION TO BE PER LOCAL CODE.
- 7. LOCATION OF IRRIGATION COMPONENTS SHOWN ON DRAWING IS APPROXIMATE. ACTUAL PLACEMENT MAY VARY SLIGHTLY AS REQUIRED TO ACHIEVE FULL, EVEN COVERAGE.
- 8. ALL SPRINKLER HEADS SHALL BE INSTALLED PERPENDICULAR TO FINISH GRADES. EXCEPT AS OTHERWISE INDICATED.
- 9. INSTALL IRRIGATION MAINS WITH A MINIMUM 18" OF COVER BASED ON FINISH GRADES. INSTALL IRRIGATION LATERALS WITH MINIMUM 12" OF COVER BASED ON FINISH GRADES.
- 10. PIPE LOCATIONS ARE DIAGRAMMATIC. VALVES AND MAINLINE SHOWN IN PAVED AREAS ARE FOR GRAPHIC CLARITY ONLY.
- 11. THE IRRIGATION CONTRACTOR SHALL COMPLY WITH PIPE SIZES AS INDICATED.
- 12. ALL WIRE SPLICES OR CONNECTIONS SHALL BE MADE WITH APPROVED WATERPROOF WIRE CONNECTIONS AND BE IN A VALVE OR SPLICE BOX.
- 13. ALL CONTROL WIRING DOWNSTREAM OF THE CONTROLLER IS TO BE 14 AWG, UL APPROVED DIRECT BURY.
- 14. THE DESIGN IS BASED ON THE SITE INFORMATION AND/OR DRAWING SUPPLIED WITH THE DESIGN CRITERIA BEING SET(AREA TO BE IRRIGATED, EQUIPMENT MANUFACTURER AND MODEL TO BE USED, WATER SOURCE INFORMATION, ELECTRICAL POWER AVAILABILITY, ETC...). SITEONE LANDSCAPE SUPPLY BEARS NO RESPONSIBILITY OR LIABILITY FOR ANY ERRORS IN DESIGN OR INSTALLATION THAT ARISE DUE TO INACCURACIES IN THE ABOVE REFERENCED INFORMATION SUPPLIED TO SITEONE LANDSCAPE SUPPLY LANDSCAPES IN RELATION TO THIS PROJECT, UNLESS OTHERWISE NOTED.

SiteOne Broiset Services

1-800-347-4272 http://www.projectservices.siteone.com

650 Stephenson Highway
Troy, Michigan 48083
Phone 248.588.2100
Fax 248.588.3528
www.Siteone.com
800.347.4272

Project Name: **BIGGBY COFFEE ROCHESTER**ROCHESTER HILLS, MI, 48307

Customer Name:

Design Date: 07/23/21

Drawn By: SW

Checked By: C. GRAHAM

REVISIONS			
Description	 Date		
\triangle			
<u> </u>			
3			
4			
<u>\$</u>			
<u>6</u>			

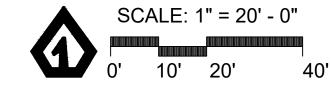
Drawing Title:
IRRIGATION DESIGN

Drawing Scale: 1" = 20'

Project Services Number: 260019

Sheet Number:

IR-1

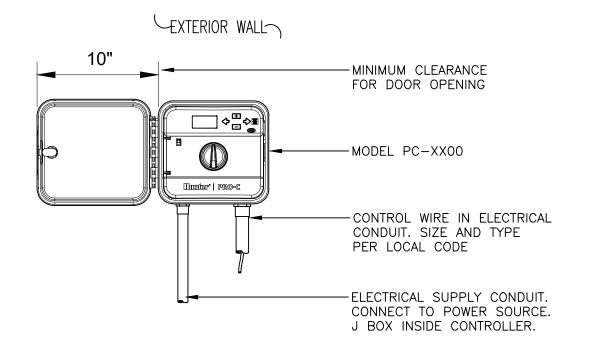


Hunter®

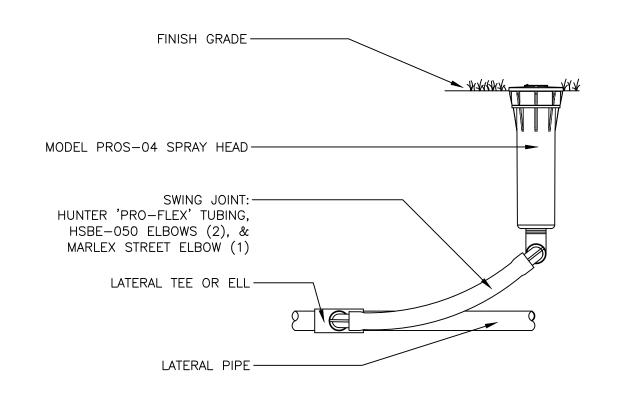
Hunter®

Hunter®

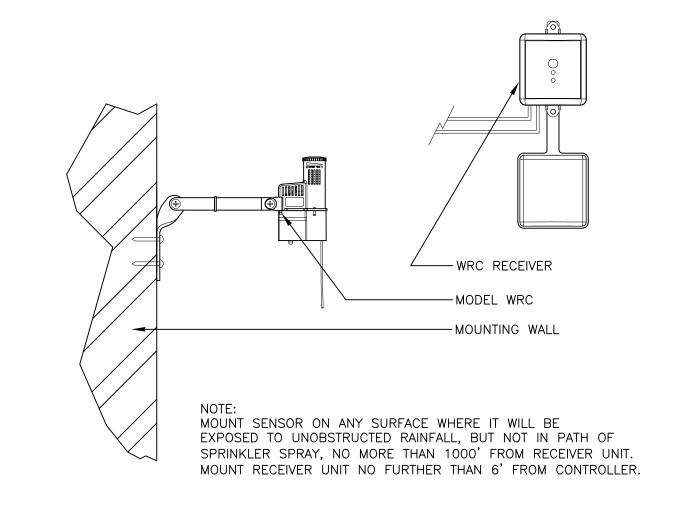
Hunter®



SPECIFY 4, 7, 10, 13, 16 STATION MODEL CONTROLLER. MOUNT CONTROLLER WITH LCD SCREEN AT EYE LEVEL. CONTROLLER SHALL BE HARD—WIRED TO GROUNDED 110 VAC SOURCE.



-18-24" COILED WIRE -WATERPROOF CONNECTORS (2) -FINISH GRADE -REMOTE CONTROL VALVE MODEL PGV-XXXG -STANDARD VALVE BOX -SCH 80 T.O.E. NIPPLE - MAIN LINE PIPE & FITTINGS -BRICK SUPPORTS (4) -3/4" MINUS WASHED GRAVEL



PRO-C CONTROLLER

10" DIAMETER VALVE BOX. —

QUICK COUPLER AS -

GALVANIZED RISER — AND ELBOW, QC

PVC MALE ADAPTER.

FINISHED GRADE.

SPECIFIED.

INLET SIZE.

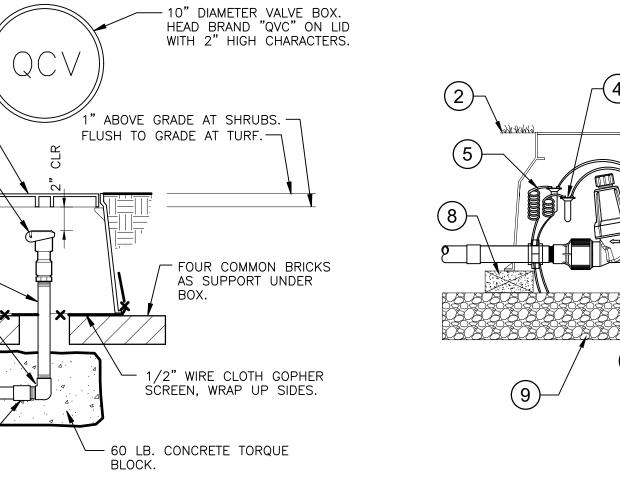
FX-IR-HUNT-CONT-25

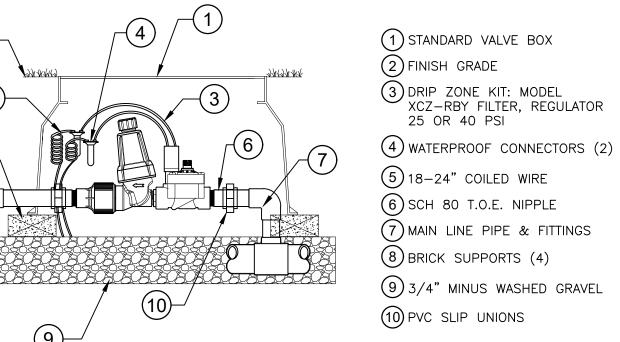
PROS-04 SPRAY HEAD WITH PRO-FLEX TUBING FX-IR-HUNT-SPRA-20 PGV GLOBE VALVE

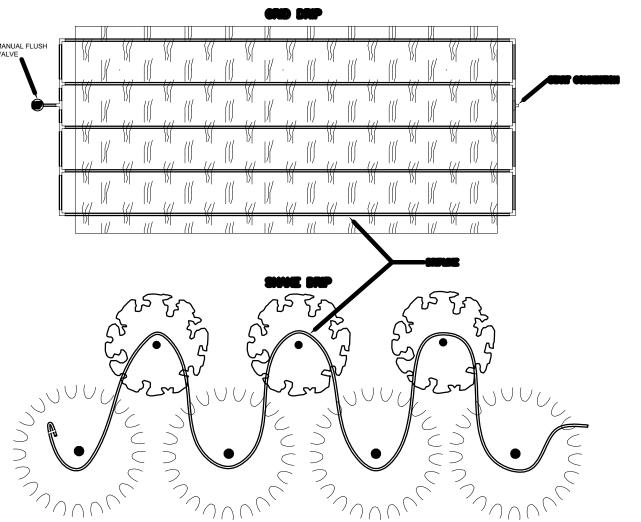
WIRELESS RAIN-CLIK

FX-IR-HUNT-SENS-17

Hunter®







QUICK COUPLING VALVE IN BOX

FX-IR-HUNT-VALV-11





1-800-347-4272 http://www.projectservices.siteone.com

650 Stephenson Highway Troy, Michigan 48083 Phone 248.588.2100 Fax 248.588.3528 www.Siteone.com 800.347.4272

Project Name: **BIGGBY COFFEE ROCHESTER** ROCHESTER HILLS, MI, 48307

Customer Name:

Design Date: 07/23/21

SW Drawn By: C. GRAHAM Checked By:

REVISIONS Date

Drawing Title: IRRIGATION DETAILS

Drawing Scale:

Project Services Number: 260019

1" = 20'

Sheet Number:

IR-2