THE ASHTON

2,708-3,121 Sq. Ft. | 4-6 Bedrooms | 2.5-3 Baths









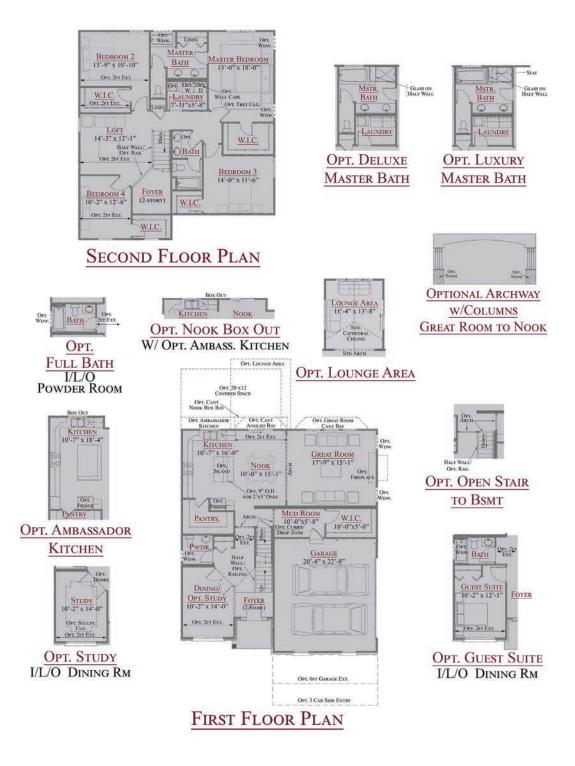




THE ASHTON

2,708-3,121 Sq. Ft. | 4-6 Bedrooms | 2.5-3 Baths







THE ASHWORTH

2,242-2,600 Sq. Ft. | 3-4 Bedrooms | 2.5 Baths













THE ASHWORTH

2,242-2,600 Sq. Ft. | 3-4 Bedrooms | 2.5 Baths



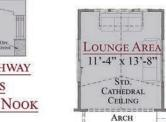


OPT. DELUXE
MASTER BATH

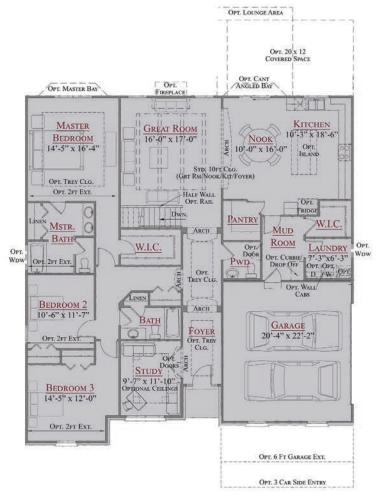


OPT. LUXURY
MASTER BATH





OPT. LOUNGE AREA



FIRST FLOOR PLAN



OPT. AMBASSADOR
KITCHEN



OPTIONAL
BEDROOM 4
I/L/O STUDY



THE BARCLAY

2,840-3,516 Sq. Ft. | 4-5 Bedrooms | 2.5-3 Baths













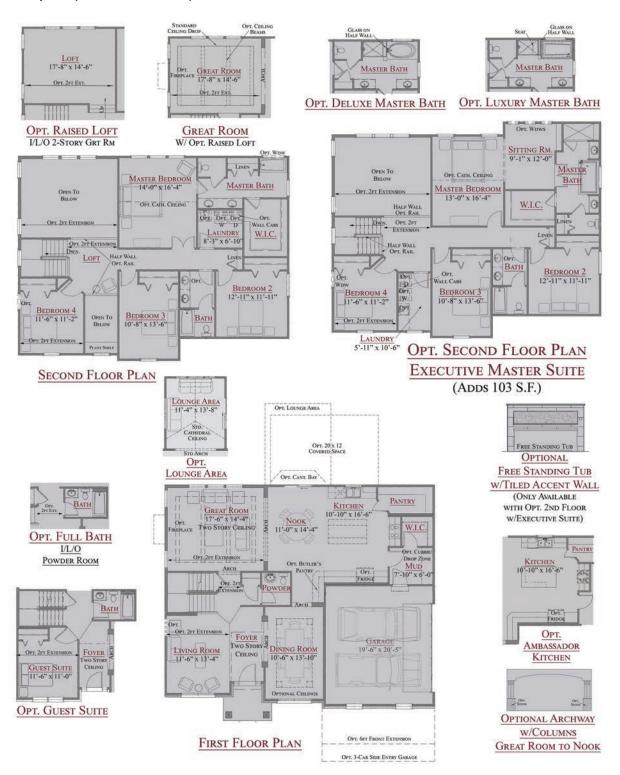




THE BARCLAY

Lombardo

2,840-3,516 Sq. Ft. | 4-5 Bedrooms | 2.5-3 Baths





THE CONCORD

1,985-2,428 Sq. Ft. | 3-4 Bedrooms | 2.5-3 Baths









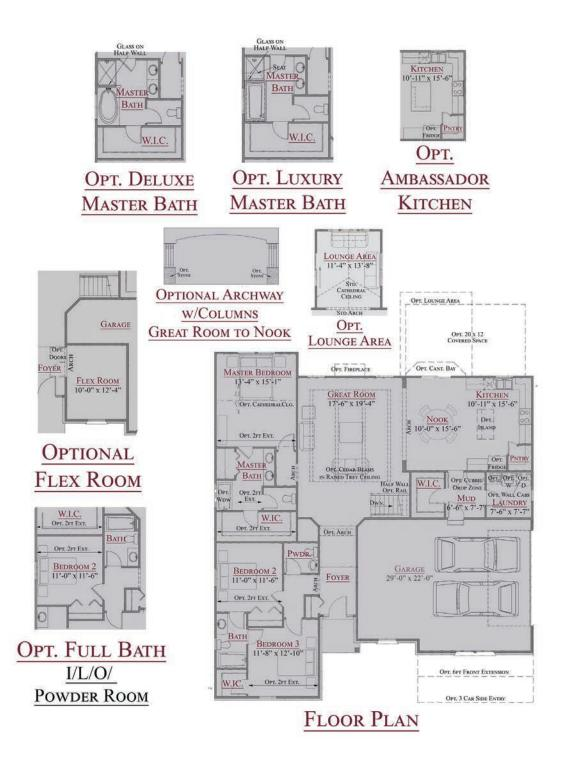




THE CONCORD

Lombardo

1,985-2,428 Sq. Ft. | 3-4 Bedrooms | 2.5-3 Baths





THE MCKINLEY

2,643-3,048 Sq. Ft. | 4-6 Bedrooms | 2.5-3 Baths









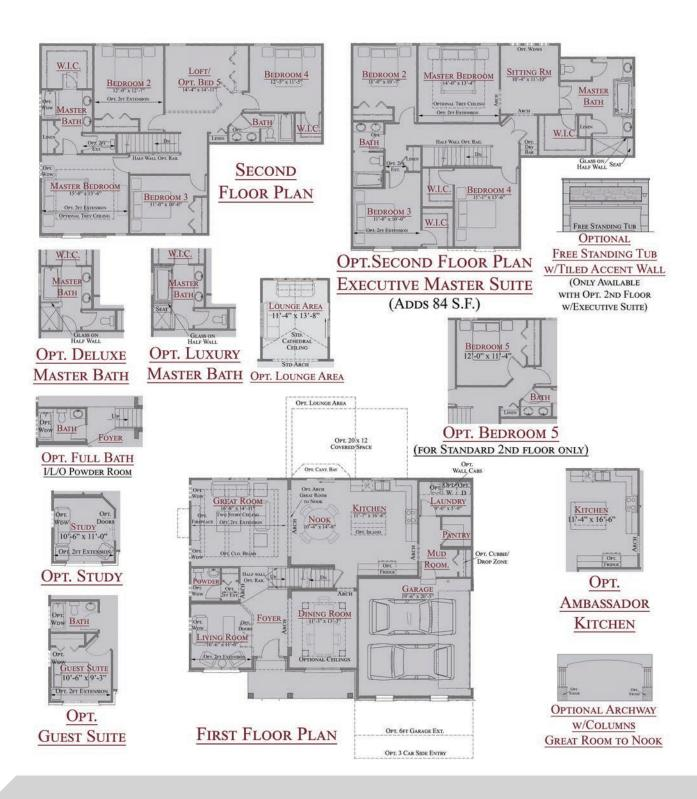




THE MCKINLEY

2,643-3,048 Sq. Ft. | 4-6 Bedrooms | 2.5-3 Baths







THE MONTEREY

3,155-3,697 Sq. Ft. | 4-5 Bedrooms | 2.5-3.5 Baths









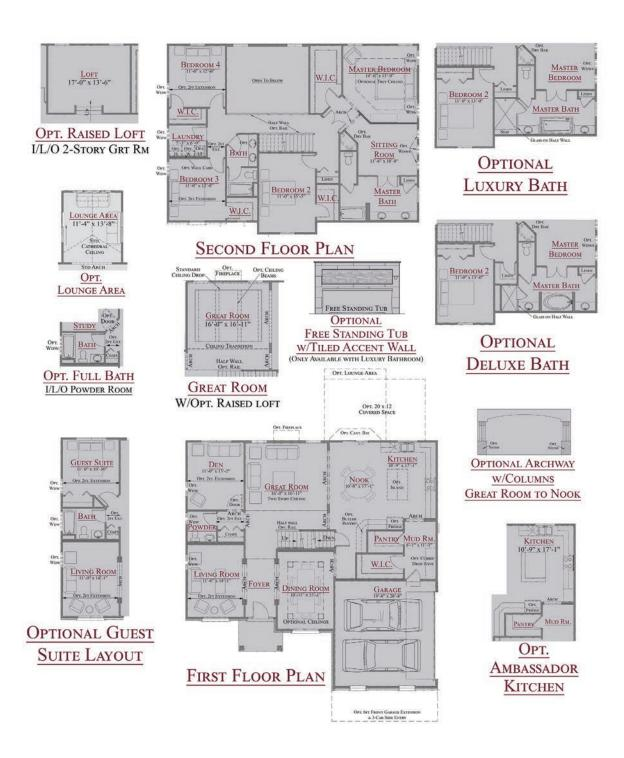




THE MONTEREY

Lombardo

3,155-3,697 Sq. Ft. | 4-5 Bedrooms | 2.5-3.5 Baths





THE SUMMERFIELD

3,097-3,820 Sq. Ft. | 4-6 Bedrooms | 2.5-4 Baths















THE SUMMERFIELD

3,097-3,820 Sq. Ft. | 4-6 Bedrooms | 2.5-4 Baths



