# City of Rochester Hills Seven Year Financial Forecast Update Fiscal Years 2020-2026



## Why Present a Long-Term Forecast?

- Better prepare for the future
- Get ahead of potential issues
- Pro-active instead of re-active
- Assess long-term impacts of decisions and policies

### **\*\* Better Decision Making \*\***

### **Long-Term Forecast Disclaimers:**

- Financial Forecast is NOT intended to be:
  - A budget
  - A policy recommendation to City Council
- Financial Forecast is intended to be:
  - A <u>projection</u> of the City's Revenues, Expenditures, and Fund Balances <u>based upon an updated set of assumptions</u>
- Includes Governmental Fund Balance Policy
- Includes FY 2020 Projected 2<sup>nd</sup> Qtr Budget Amendment
- Includes COVID-19 Pandemic Projections

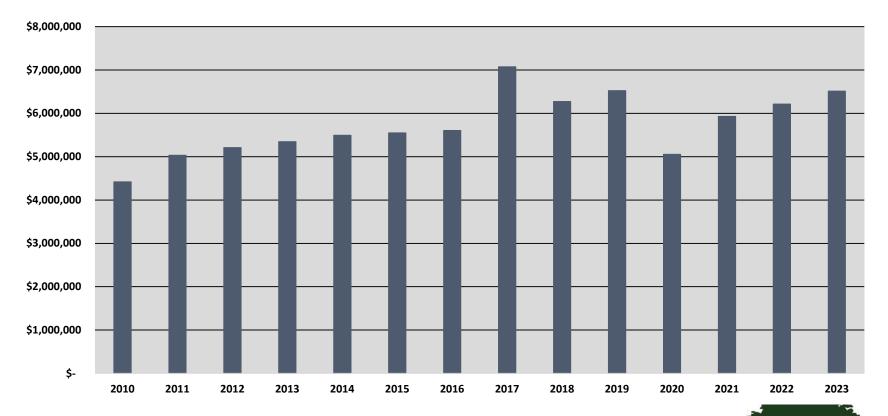
### **Key Assumptions: Revenue**

	Prior Forecast (2020-2026)		Current Forecast (2020-2026)		
Taxable Value	2020	4.80%	2020	4.80% *	
	2021	3.00%	2021	4.20% *	
	2022-26	2.50%	2022-26	2.50%	
State-Shared Revenue	2020-26	2.00%	2020 2021 2022 2023 2024-26	(22.5%) 17.3% 5.00% 5.00% 2.00%	
Interest Rates	2020	2.00%	2020	0.50%	
	2021-26	1.75%	2021-26	0.25%	



4

### **State-Shared Revenue: Trend & Projection**



5



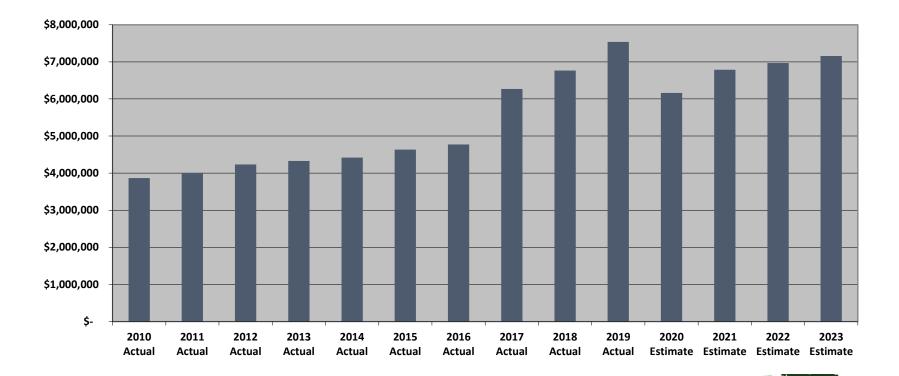
### **Key Assumptions: Revenue**

	Prior Forecast (2020-2026)		Current Forecast (2020-2026)		
Act 51 Revenue	2020	2.0%	2020 2021 2022 2023	(18.3%) 10.1% 2.7% 2.7%	
	2021-26	2.0%	2024-26	2.0%	
All Other City Revenues (Building / Parks / Planning)	2020-2026	0.0 – 2.0% Average	2020	(25%) Building & Parks	
	Conservative Revenue Estimates		2021	(25%) Less than FY 2018	



6

### Act 51 Revenue: Trend & Projection



### **Key Assumptions: Expenditure**

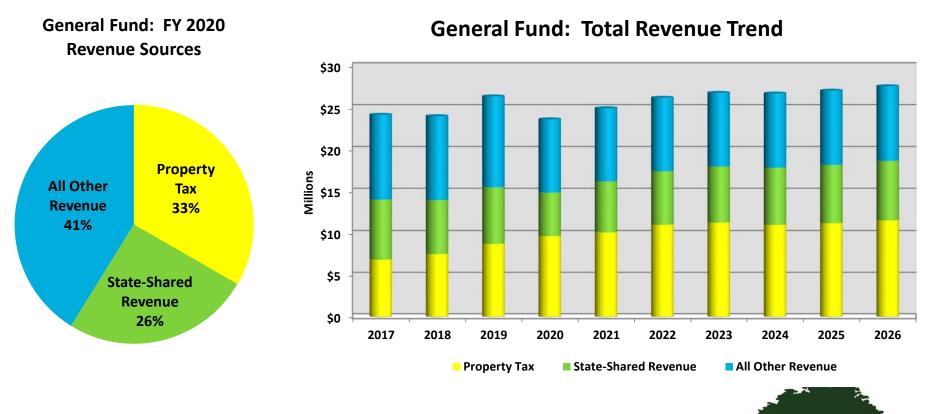
	Prior Forecast (2020-2026)		Current Forecast (2020-2026)		
Number of Employees	2020-26	238 FTE	2020-26	238 FTE	
Salary Wage Change	2020-26	2.5%	2020-26	2.5%	
Health Care	2020-26	7.0%	2020-26	7.0%	
Inflation	2020-26	2.0%	2020-26	2.0%	
OCSO Contract	2020-21 2022-26	2.9% 3.0%	2020-21 2022-26	2.9% 3.0%	ĨĨ
OCSO Deputies	2020-26	60	2020-26	60	
Capital Projects	All CIP projects updated with current cost estimates		All CIP projects updated with current cost estimates		<u>[]</u> []



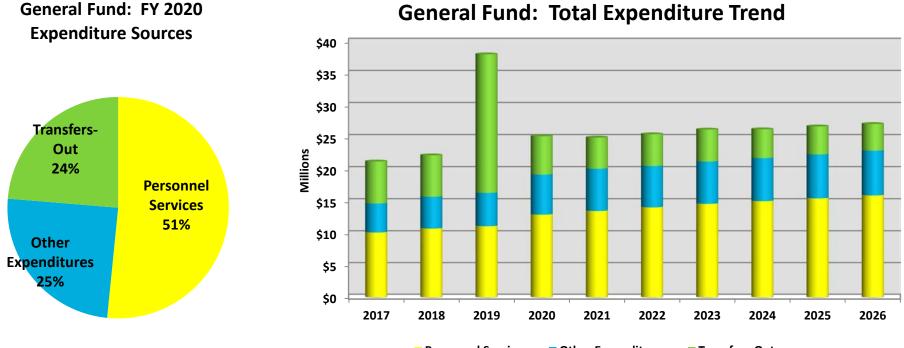
### 2020-2026 Updated Fund Forecasts



### **General Fund (101): Revenue**



# **General Fund (101): Expenditures**



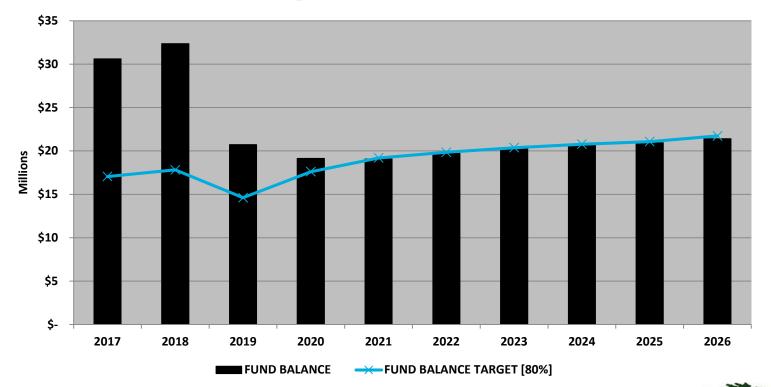
**General Fund: Total Expenditure Trend** 

Personnel Services Other Expenditures

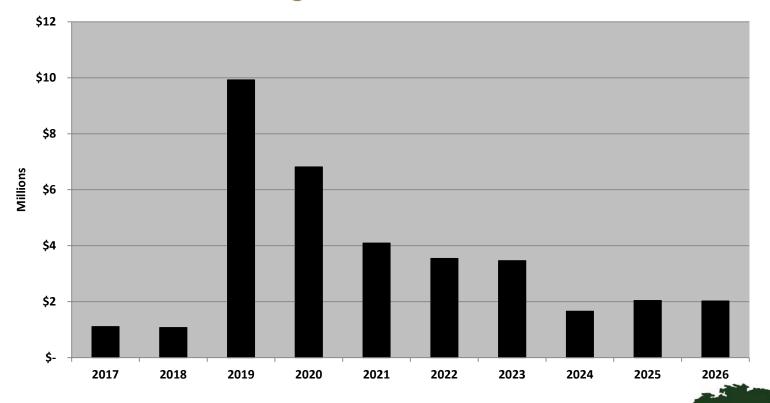
Transfers-Out



#### General Fund (101): Changes in Fund Balance



#### Capital Improvement Fund (420): Changes in Fund Balance



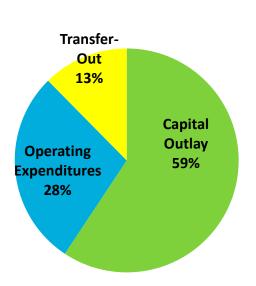
### Major Road Fund (202): Revenue



Major Road Fund: Total Revenue Trend

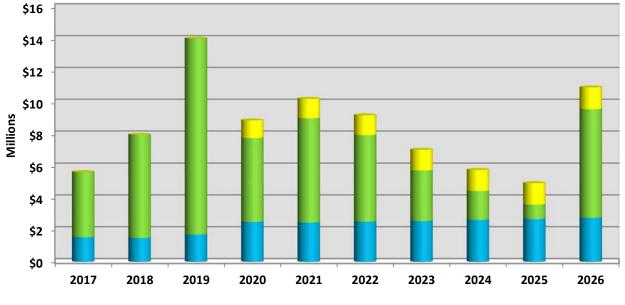
Act 51 Gasoline Tax All Other Revenue

# Major Road Fund (202): Expenditures



Major Road Fund: FY 2020

**Expenditure Sources** 

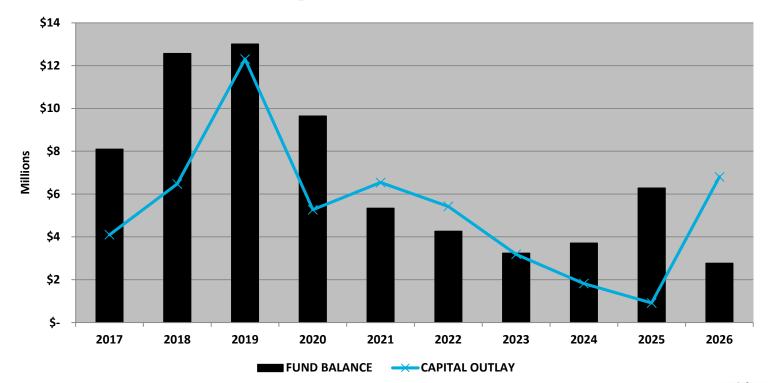


Major Road Fund: Total Expenditure Trend

Operating Expenditures Capital Outlay

/ Transfer-Out

#### Major Road Fund (202): Changes in Fund Balance



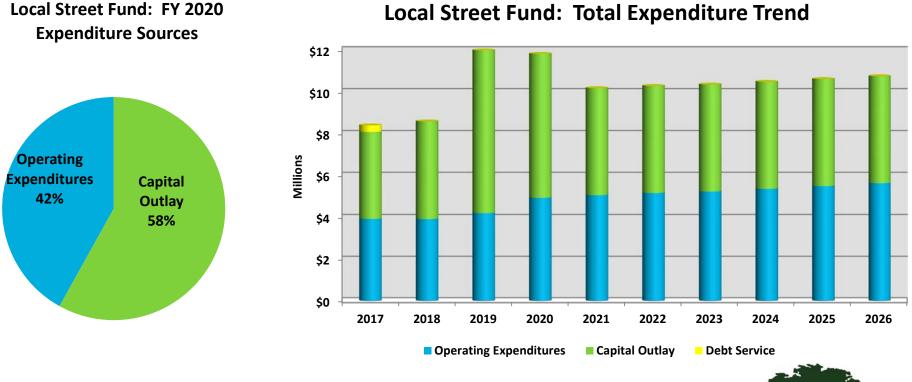
### Local Street Fund (203): Revenue



Local Street Fund: Total Revenue Trend

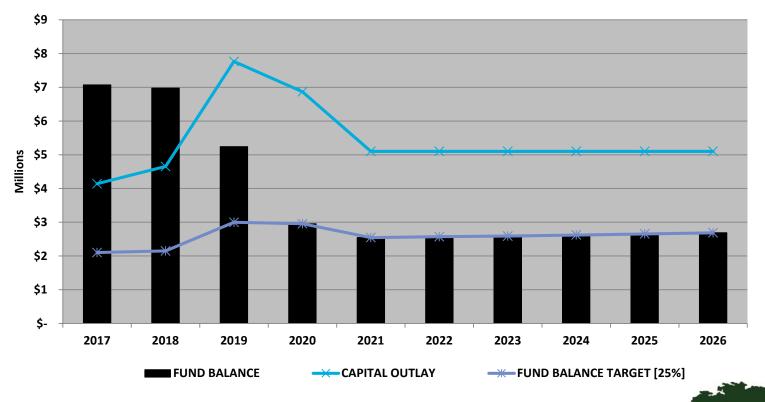
Taxes Act 51 & Other Transfers-In

### Local Street Fund (203): Expenditures

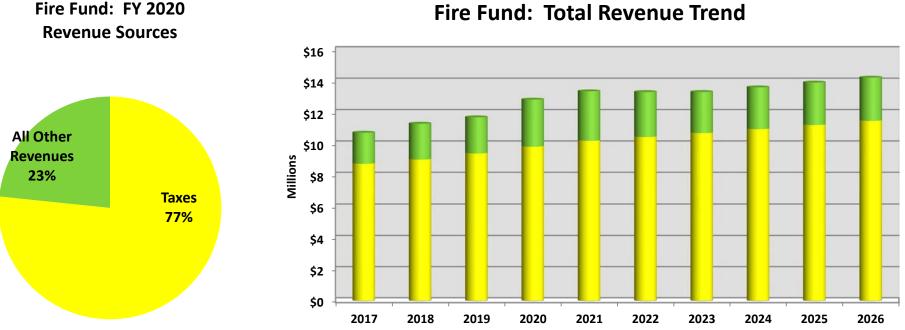


Local Street Fund: Total Expenditure Trend

#### Local Street Fund (203): Changes in Fund Balance



## **Fire Operating Fund (206): Revenue**



Fire Fund: Total Revenue Trend

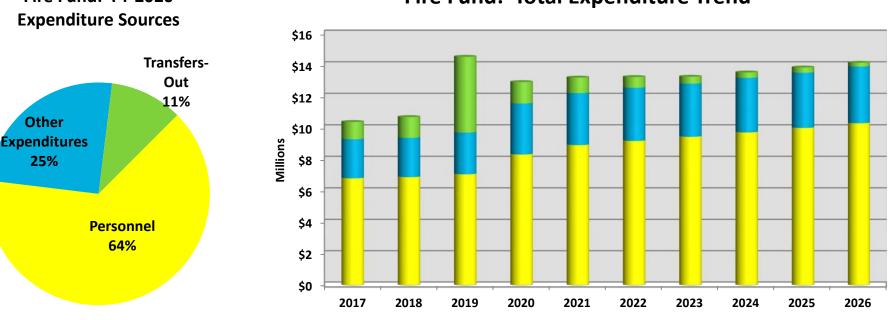
All Other Revenues Taxes

# Fire Operating Fund (206): Expenditure

Fire Fund: FY 2020

Other

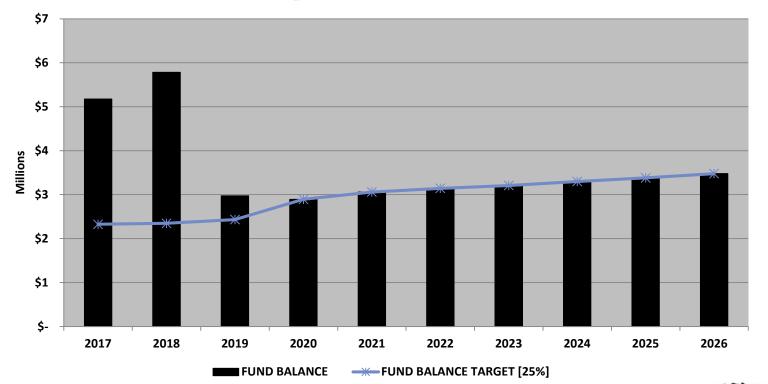
25%



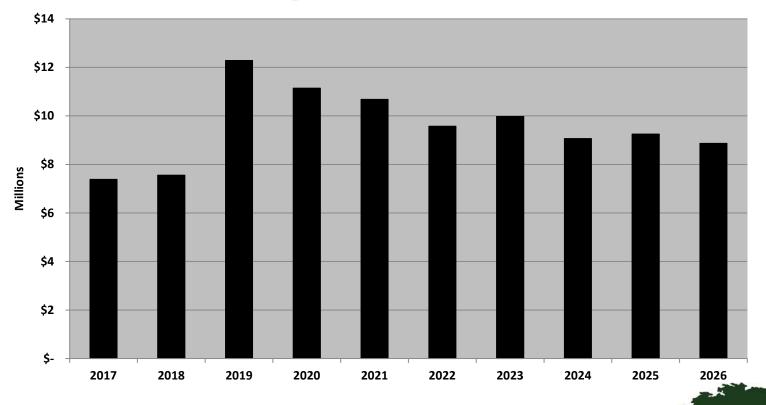
**Fire Fund: Total Expenditure Trend** 

Personnel Other Expenditures Transfers-Out

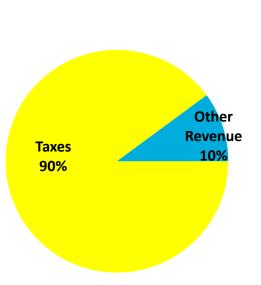
#### Fire Operating Fund (206): Changes in Fund Balance



#### Fire Capital Fund (402): Changes in Fund Balance

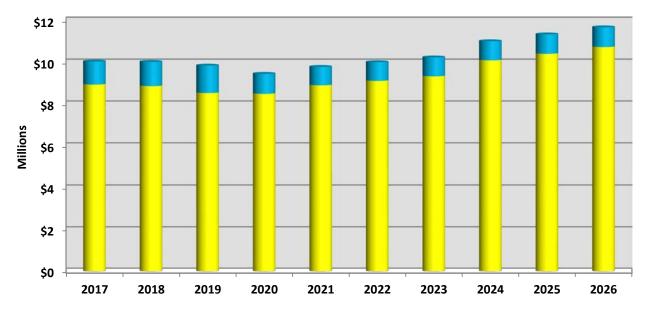


### **Special Police Fund (207): Revenue**



**Special Police Fund: FY** 

2020 Revenue Sources

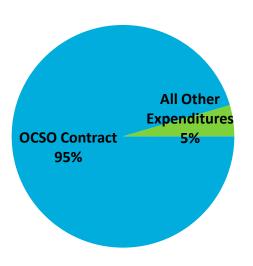


Special Police Fund: Total Revenue Trend

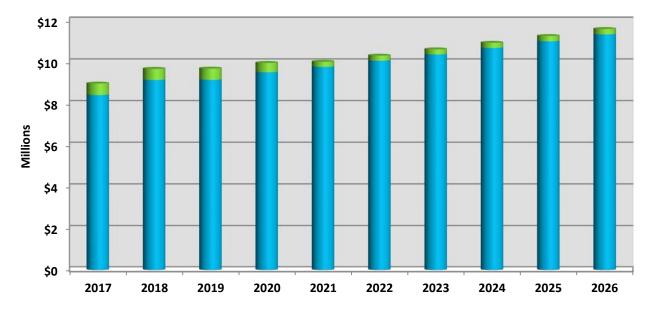
Taxes Other Revenue

## **Special Police Fund (207): Expenditure**

Special Police Fund: FY 2020 Expenditure Sources

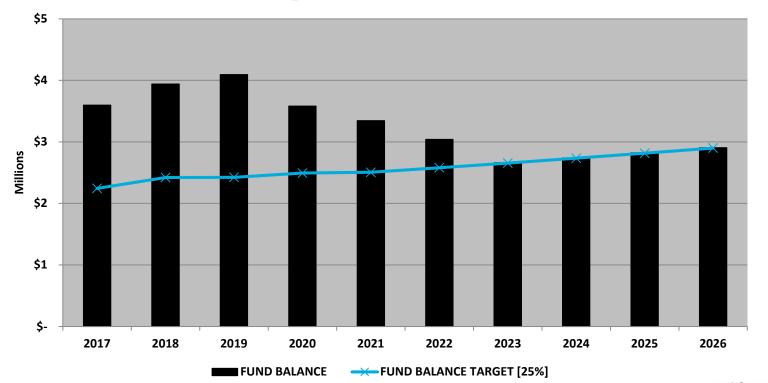


#### **Special Police Fund: Total Expenditure Trend**



OCSO Contract All Other Expenditures

#### **Special Police Fund (207): Changes in Fund Balance**



### **Fund Balance Summary**

- Governmental Fund Balance Policy prescribes the fund balance reserves for the following City Major Funds:
  - General Fund = 70-80% of annual operational expenditures
  - Local Street Fund = 20-25% of annual expenditures (including capital)
  - Fire Operating Fund = 20-25% of annual expenditures
  - Special Police Fund = 20-25% of annual expenditures
- The following City Funds are secure through 2030+:
  - Major Road Fund
  - Capital Improvement Fund
  - Fire Capital Fund

### **Takeaways**

### Excellent Financial position as of 12/31/2019

- Structural Surplus
- Conservative Projections
- Strong Fund Balances

### Fund Balance Policy

Defines financial parameters

### COVID-19 Impacts

- State-Shared Revenue, Act 51, Departmental, Investment Income
- Additional Costs (PPE) / FEMA

### Long-Term Projections

Constantly monitoring and adjusting

# **Questions / Comments**