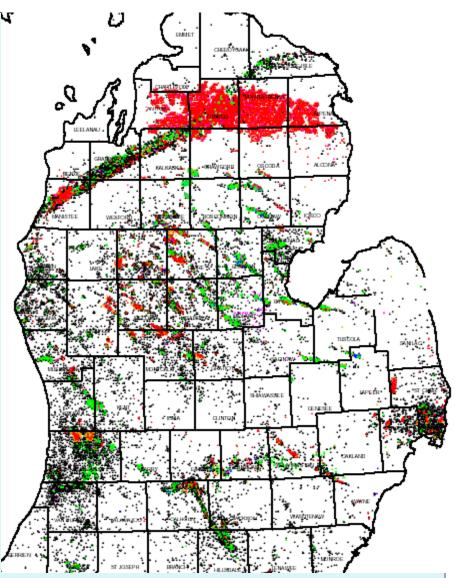
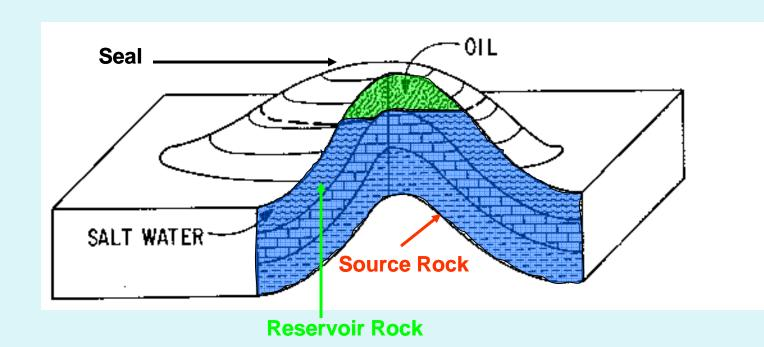
## **Oil and Gas in Michigan**

- Ranks 17th out of 33 for Oil and 10th for Gas
- 52,000 Wells Drilled Since 1925
- 15,000 Oil Wells
- 13,000 Gas Wells
- Drilled Depths From a Few Hundred Feet to 17,466'
- Deepest Oil (10,515') and Gas (11,635') Wells
- Largest Gas Storage Capacity in U.S. (600 BCFG from 60 Fields)

Produced over 1.3 Billion Barrels of Oil and 6.9 Trillion Cu ft of gas Since 1925





# Structural Trap (Anticline)

#### **Oil Reservoir**


### Seismic Data • Shaker Geophones Recording Truck





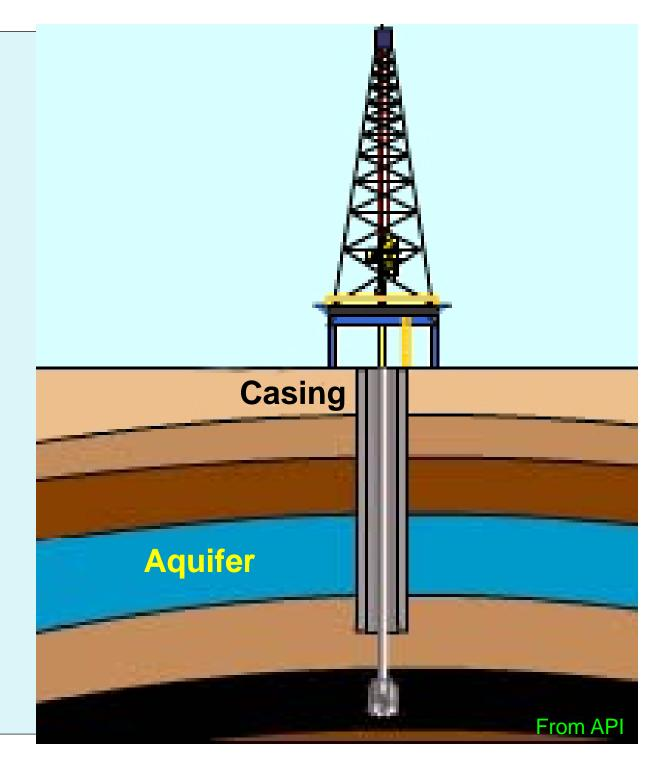
#### Seismic Acquisition Can Leave a "Light" Footprint



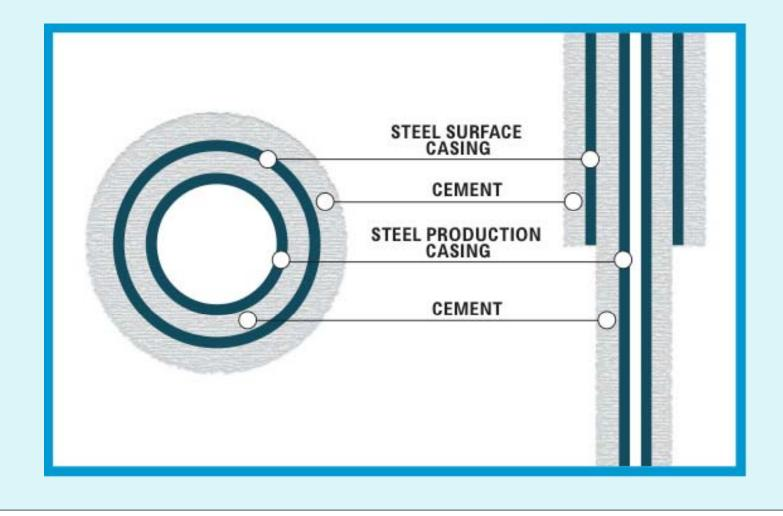


## **Protecting Our Drinking Water**

Casing is Required to be Set at Least 100' Below a Fresh Water Aquifer



## **Groundwater Protection**



## **Horizontal Drilling**

**Environmentally Sensitive Areas** 

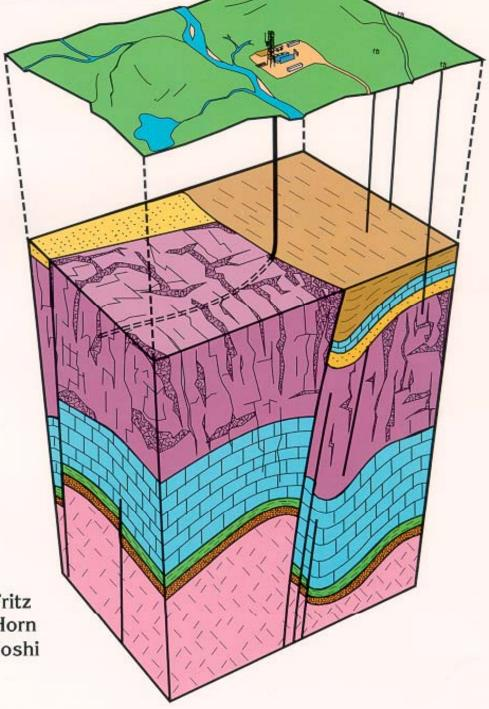
**Encounter More Pay Thickness** 

**Thin Reservoirs** 

**Gas Storage Res.** 

**EOR Applications** 

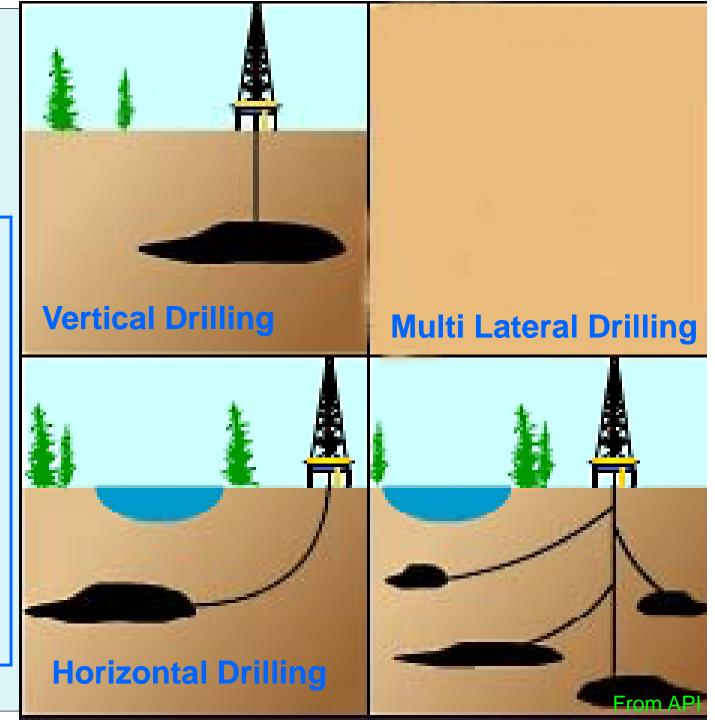
R.D. Fritz M.K. Horn S.D. Joshi



#### Sometimes We Cannot Drill a Straight Hole

Used For Drilling in Sensitive Areas.

Results in Fewer Wells, Less Environmental Impact



### Pollution Prevention Measures Taken At All Oil and Gas Sites Secondary Containment



#### At the wellhead



All wellheads since September 1996



#### At production facilities



From Wellman

All production facilities since November 1989



## **Michigan Natural Resources Trust Fund**

Revenues from Oil & Gas help purchase land, develop beaches, parks, walks



Keweenaw Co.



#### St. MSU & Troy #1-9 Oakland County, Michigan Royalty Income

|      | Mich. State University | State of Michigan |
|------|------------------------|-------------------|
| Year | Royalty                | Royalty           |
| 2003 | \$789,179              | \$728,473         |
| 2004 | \$958,864              | \$885,105         |
| 2005 | \$1,083,647            | \$1,000,289       |
| 2006 | \$731,338              | \$675,081         |
| 2007 | \$532,528              | \$491,564         |
| 2008 | \$592,017              | \$546,477         |
| 2009 | \$165,333              | \$152,615         |
| 2010 | \$170,430              | \$157,320         |
| 2011 | \$171,344              | \$158,164         |

Total

\$5,194,680

\$4,795,088

Total Royalty Paid Out

\$9,989,768

Average Royalty Per Year Paid Out

\$1,109,974