
PROPOSED MULTI-FAMILY D E V E L O P M E N T



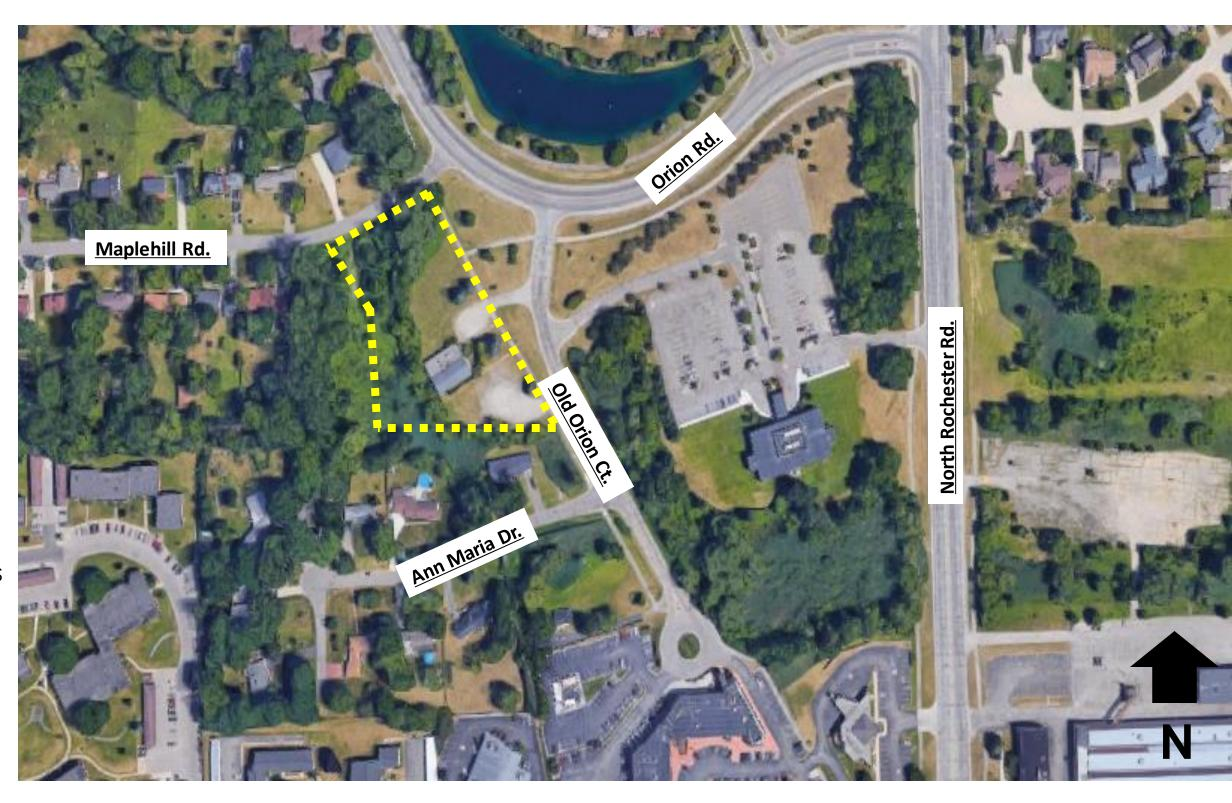


EXISTING SITE CONDITIONS



OLD ORION CT. SITE CONDITIONS / FACTS

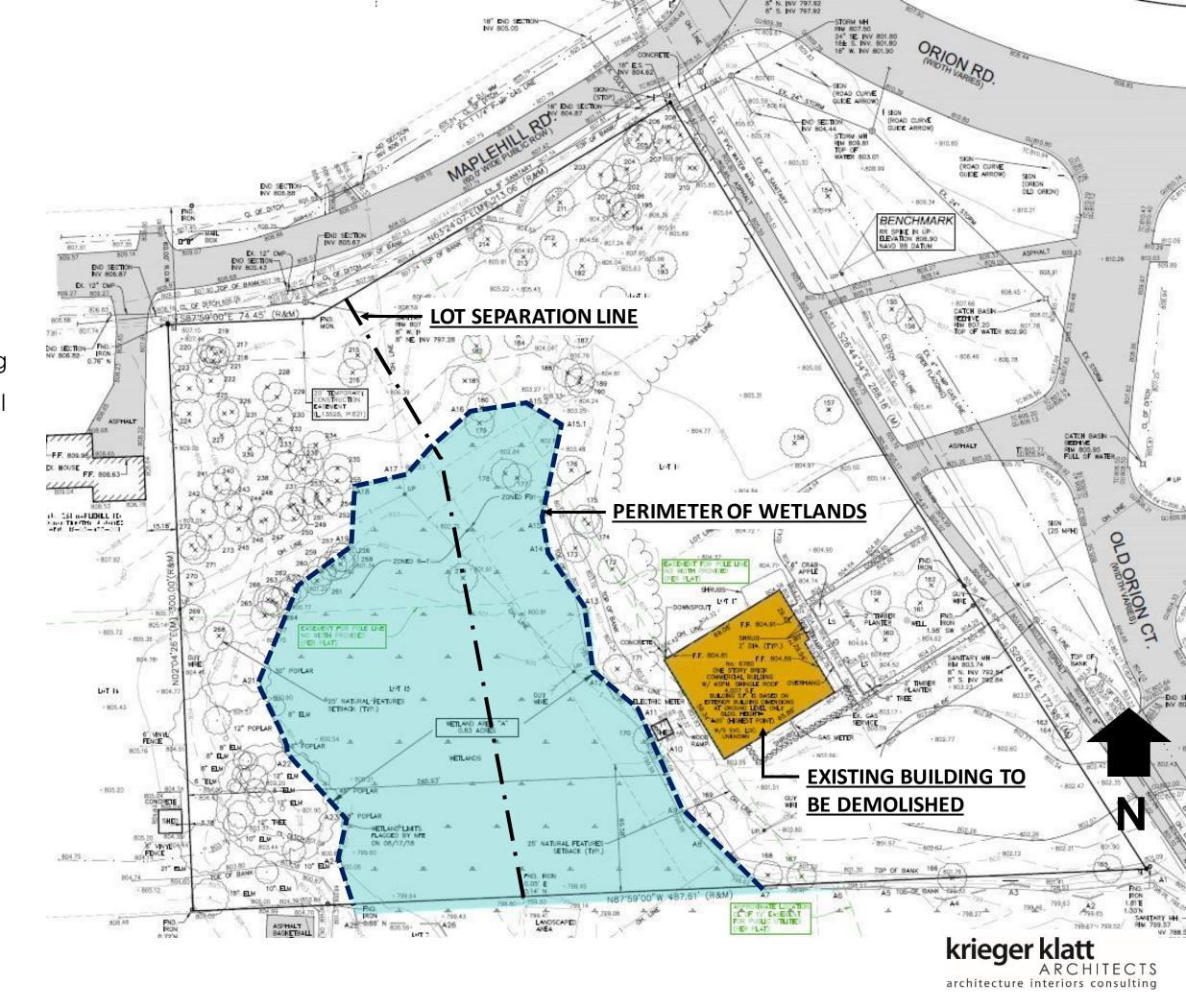
- 1. Maplehill and Old Orion Ct.
- Site is 2 Acres
- Property is zoned FB-1
- (Flex Business Overlay)
- Wetlands located on the west side of the site
- 2. We are proposing a low-rise multifamily development
- (5) 2 story buildings @ 4,100
 Square feet footprints
- 3. Multiple Family Dwelling Units are permitted in this district
- 4. Complies with all zoning regulations except for the northern setbacks
- 25' required / 15' Proposed
- Due to wetlands and required detention






WETLANDS


- Shaded area represents the extent of the wetlands along the west side of the property
- Wetland is regulated per MDEQ, so impacts are being minimized where wetland fill area will be held at 0.1 acres



VIEW LOOKING WEST FROM OLD ORION CT.




VIEW LOOKING TO SOUTH FROM MAPLEHILL RD.





VIEW LOOKING NORTH FROM OLD ORION CT.

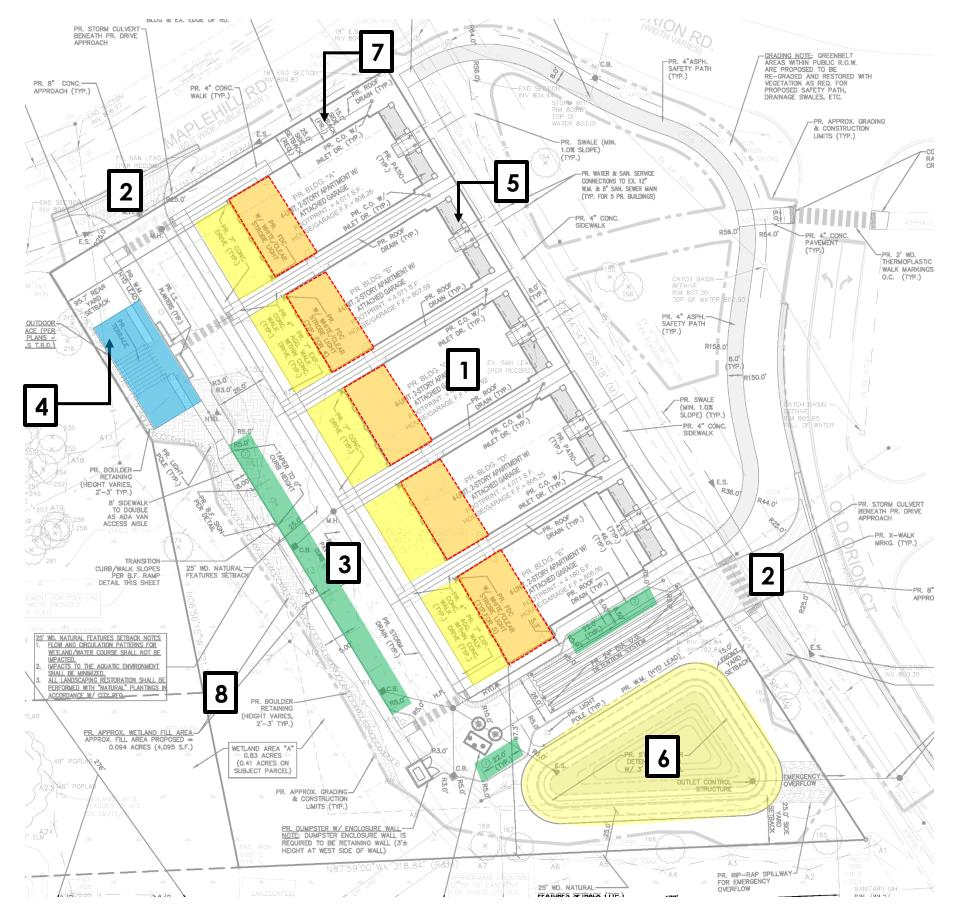


SCHEMATIC PLANS



SITE DESIGN FEATURES:

- 1. Building Footprint (5) Building @ 4,100 SF
 - Located to avoid wetlands
 - Primary entry to front w/ parking at rear
 - 10' separation between buildings per code
- 2. Ingress/Egress locations are located off Maplehill and Old Orion Court
 - Created a neighborhood street
- 3. Parking Spaces (40 required at 1.5/unit)
 - (20) garage spaces
 - (20) driveway spaces
 - (10) Street spaces
- 4. Outdoor amenity Space
 - 2% of the gross land area required; 2% provided
 - Includes BBQ, outdoor dining/lounge area
- 5. Primary entry w/ porch and balcony above
- 6. Detention basin designed for 25 year calculation with depth of storage at 2.5'
- 7. Proposed 15' setback w/ landscape buffer
- 8. Wetlands





OLD ORION CT. PROPOSED FIRST FLOOR PLANS

SQUARE FOOTAGE (PER BUILDING):

FIRST FLOOR (GARAGE): 1000 +/- S.F.

FIRST FLOOR: (UNITS & CORRIDOR): 2,820 +/- S.F.

SECOND FLOOR: (UNITS & CORRIDOR): 3,800 +/- S.F.





OLD ORION CT. PROPOSED SECOND FLOOR PLANS

SQUARE FOOTAGE (PER BUILDING):

FIRST FLOOR (GARAGE): 1000 +/-S.F

FIRST FLOOR: (UNITS & CORRIDOR): 2,820 +/- S.F.

SECOND FLOOR: (UNITS & CORRIDOR): 3,800 +/- S.F.

